# 6 SKIN-FRIENDLY HOME CLEANING TIPS




### WEAR GLOVES

When handling cleaning solutions and harsh chemicals, wear gloves to avoid dirt under your nails and irritating your hands.

## DRESS UP FOR CLEANING

Cover yourself wearing clothes like sweatpants and a long-sleeved shirt, so grime and spills won't get on your arms and legs.





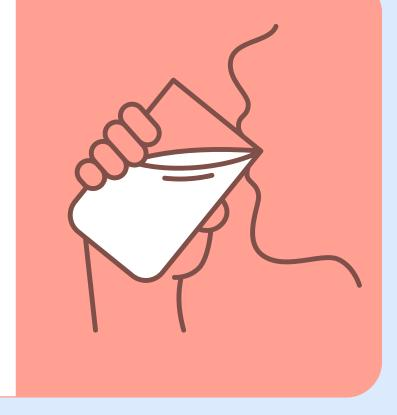
### **USE WARM WATER**

Overall, cleaning with warm water will be gentler to your skin and works better with some cleaning agents.



### **QUENCH YOUR THIRST**

It's crucial to drink water throughout cleaning. Having your skin exposed to chemicals or allergens is way worse when you're dehydrated.





# CLEAN YOURSELF AFTER YOUR HOME

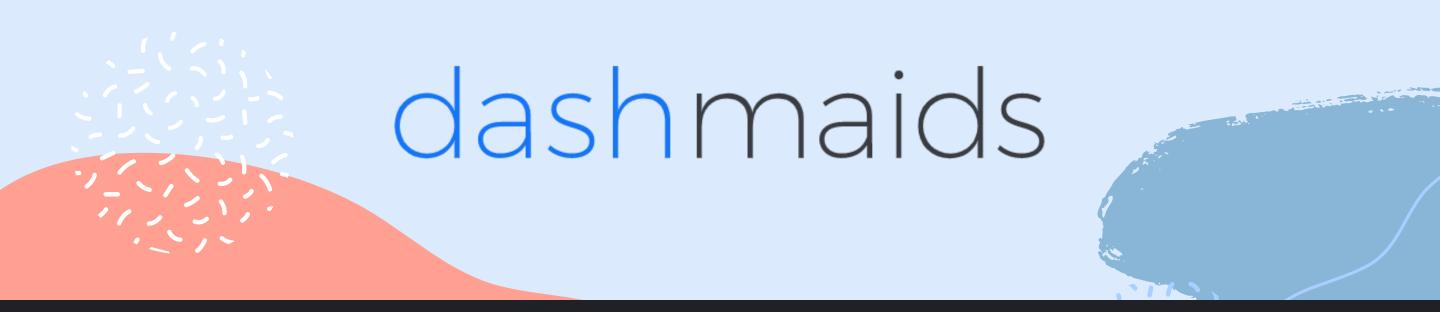
Finish your cleaning by washing your hands and face, so you'll remove any stubborn bacteria and refresh your skin.

# **GO WITH GREENER ALTERNATIVES**

If conventional cleaners give your skin trouble, look for fragrance-free, eco-



#### friendly products. Natural cleaners like baking soda work too!



#### SOURCES: www.webmd.com | www.everydayhealth.com